

#### **Kansas City Downtown Streetcar**



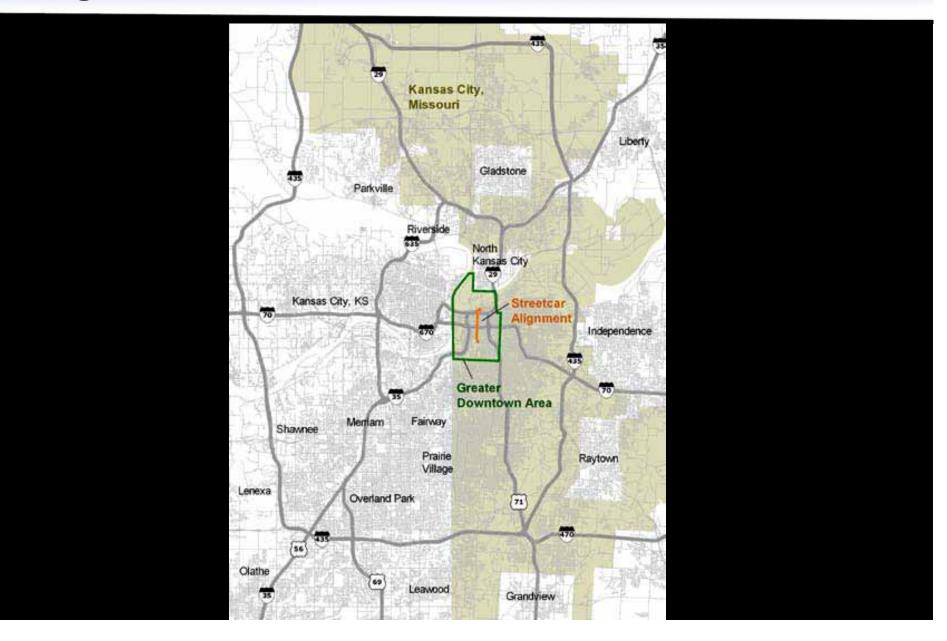
Sherri McIntyre, City of Kansas City, MO

Streetcar Projects Encouraging Smart Growth Coast to Coast New Partners for Smart Growth Conference Kansas City, MO

February 8, 2013



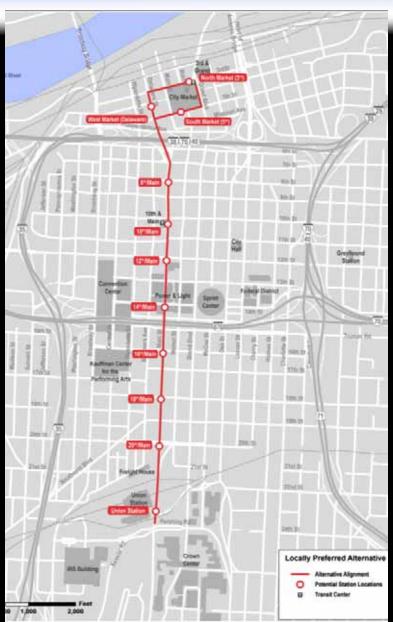
## **Regional Position of Streetcar Corridor**





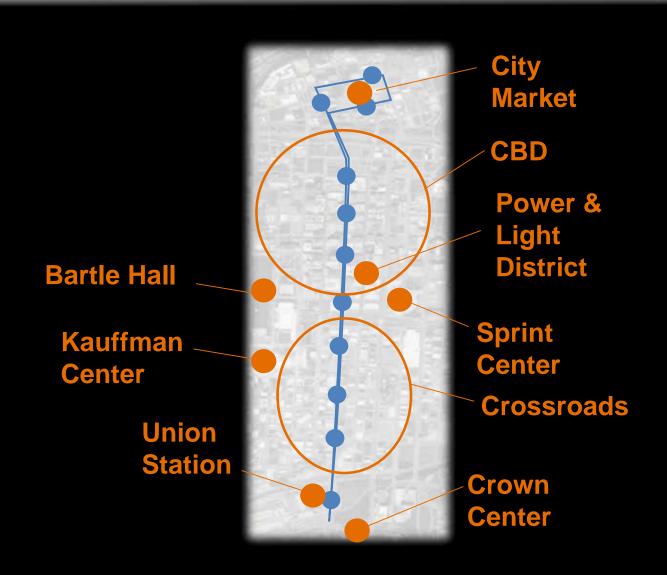
#### **Kansas City Downtown Streetcar**

- 2-mile Modern Streetcar
  11 stations/stops, 4 vehicles
- \$102 million (YOE) capital cost
- \$2.8 million annual O&M cost
- 2,700 average daily riders in 2015 opening year
- Locally Preferred Alternative formally adopted by MARC on Jan 24, 2012, previously adopted by KCMO and KCATA





### **Connecting Activity Centers**





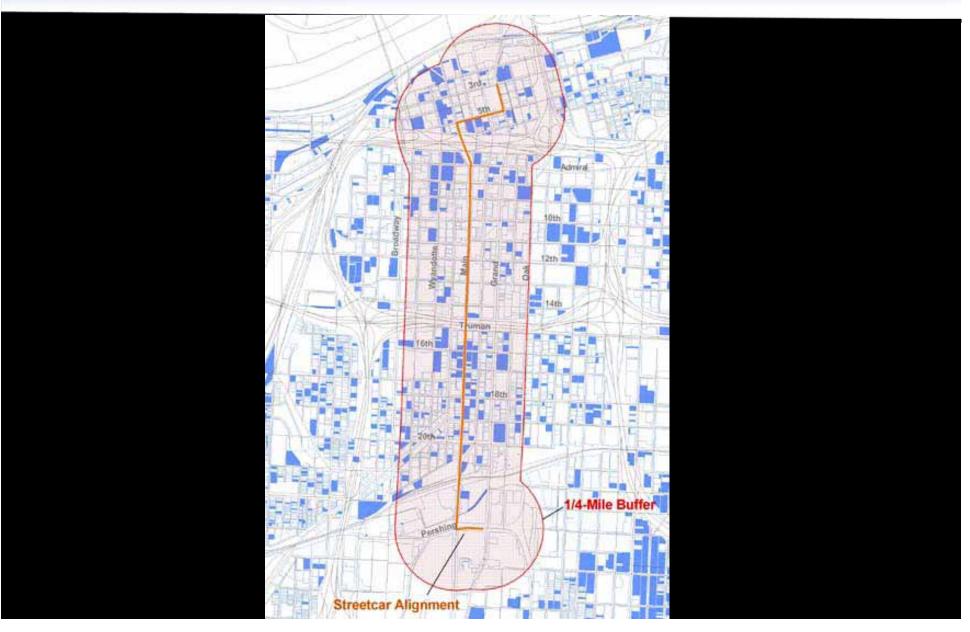
## The City's Interest

- Supports Downtown and smart growth goals.
  - --leverages existing investments.
  - --elevates the quality of our regional transit system.
  - --provides continued growth of a strong, vibrant urban core.
- Consistent with Kansas City's Greater Downtown Area Plan and the Metro's Smart Moves Plan.





# **Developable Parcels in Streetcar Corridor**





## **Mobility and Smart Growth Goals**

- Goal 1: CONNECT Enhance Linkages in Downtown Kansas City and Improve Local Circulation
- Goal 2: DEVELOP Support Local and Regional Economic Development Goals
- Goal 3: THRIVE Strengthen Downtown Districts and Urban Centers
- Goal 4: SUSTAIN Create an Environment that will be Sustainable Over Time



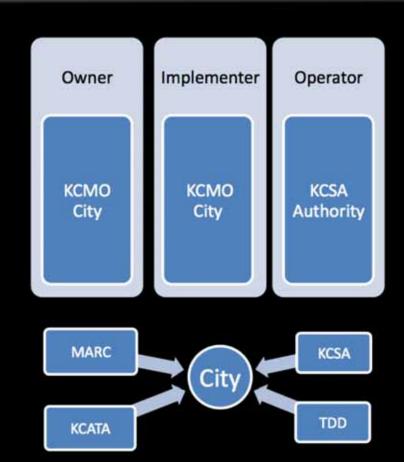
#### **Governance and Funding**

Mayor established Governance Committee in May 2012.

Kansas City Downtown Streetcar Transportation Development District (TDD) authorized and established by public vote.

Kansas City Streetcar Authority, Inc. (KCSA) established as non-profit corporation. KCSA will oversee day-to-day operations.

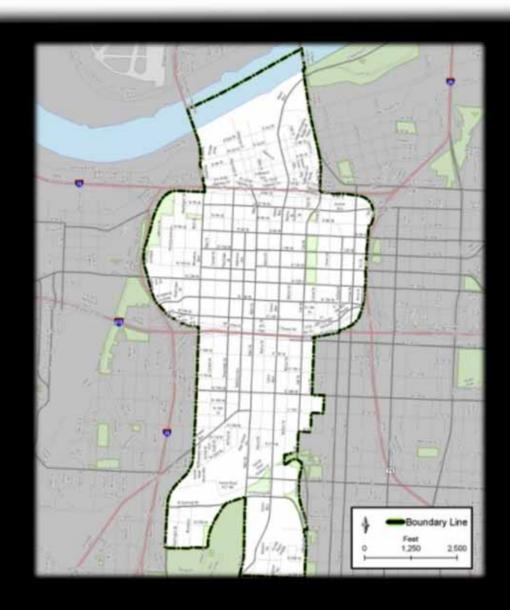
Capital and operating funding secured.





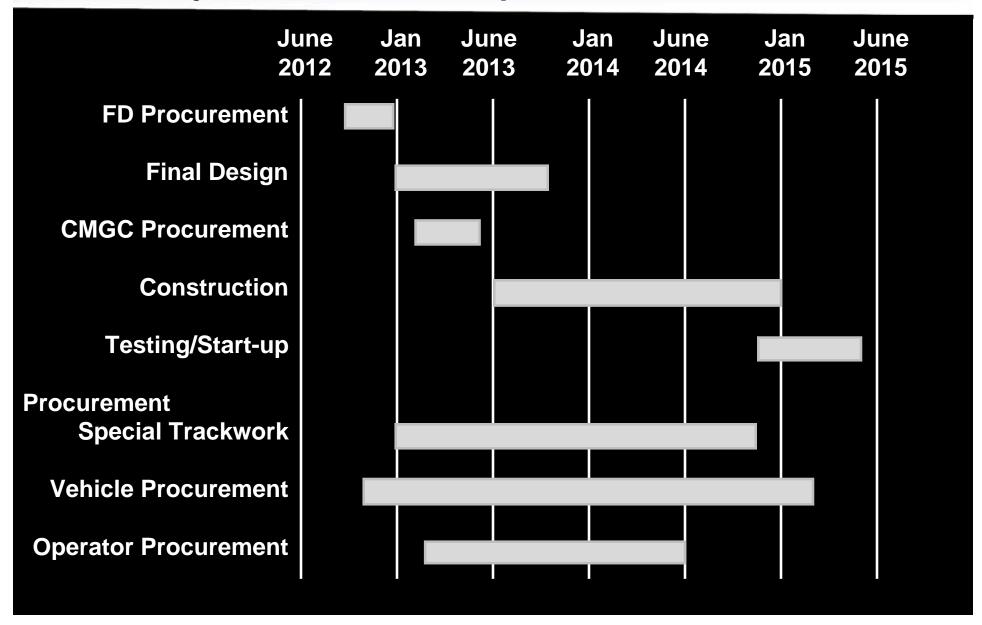
## **Transportation Development District**

- Election in July 2012 passed and established Transportation Development District (TDD)
- Election in December 2012 passed and determined rates
  - 73% of Project Costs
  - 100% of Operation and Maintenance
- MPO approval of additional Federal STP and CMAQ funds



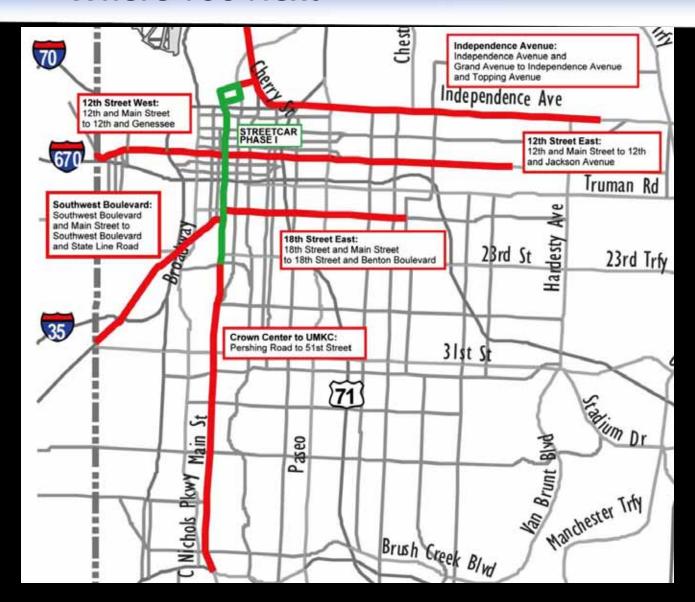


#### **Overall Project Schedule and Operator Procurement**





#### Where Too Next



#### **CARE**

- Cost
- Alignment
- Ridership
- EconomicDevelopment



# Thank You!

